### THE **GLENWOOD** *Quick possession home*







Jackie DaSilva 519-207-6222 jdasilva@dougtarryhomes.com

C D O U G T A R R Y H O M E S

### 168 Renaissance Dr, St. Thomas Lot 38, Harvest Run

This plan is property of Doug Tarry Homes. Renderings are artist's concept. Prices, specifications, plans and information are subject to change without notice. See sales representative for more information. E.O.E.



#### THE **GLENWOOD 168** Renaissance Dr Lot 38, Harvest Run OILO 28' 28' 30' 19'19'19' 30' 29' 29' 170 170 16A 16C 16E 15A 15B 32' : 32' 30' :19':19':19':19': 30' 30<sup>1</sup>19<sup>1</sup>19<sup>1</sup>19<sup>1</sup>30<sup>1</sup> 11A 11C 11E 11B 11D 11F 30' 19'19'19' 30' 10A 0C 10E 10B 10D 32' 32' 45 47 36 72 15A 15B 14A 14B 2011 2011 30 1911 11A 11C 11E 11F 11B 11D 11F 30(1911919)19130 140 18E 16A : 14E 130 184 ! 13A 13E 17A: 178 12A 12B 9A : 98 4A 4B 3A 3B 24:28 8 7 6 5A : 5B 19A:19B .63 14 16D 108 14D 138: 130 18D: : 18F 14 14 114<sup>-</sup> 114<sup>-</sup> 114' 114' 114' 114' 114' 140. 30":19" 45 32 36' 36 36' 36 36 62 EMPIRE PARKWAY 36 36 36 36 36 36 36 36 36 36 36 32 32 32 36' 94 21 30 36' : 36' 36' ; 36' 32': 32' 664 32' 32' 42 5 33. 208 20A 218 : 21A 228:22A 238 23A 248 24A 258 25A 268:26 668 28. 638:63A 648:64A 658:65A 62 568 66 39 12 114 4 14 14 14 14. 114 14:14: 14 14'82 2 N 33. 33. 411 32. 411 114. 14. 114. 14' 32 33. 114' 82 36 32': 32' 14' 19 32. 36 36 32' 32 32' 33. 32 29 84' 596 32. 658 32 109 52 114' 14. 114. 108. 14' 29 32. 64 × 11 32. B 10 4 36 40A:408 39A:398 38 37 32<sup>28</sup> 28<sup>3</sup> 648 32. 114' 0 35 10 58 8 W 88 8 8 W 6 14'9 Ę 14 0 0 0 14 m 0 127 6 3 2 2 3 114 3 10. 12 1 12 \$ 33 <sup>114</sup> \$ 12 0 <sup>114</sup> 印 R 39 104 113 114 9 DRIVE Park \$ 0 5 5 42 ci 2 m <sup>114</sup> m 40 ß 52 ic 22 Q 114' 8 8 39 114' 9 6 114 28 37 41 40 9 2 30 ig 114' g 9 33 2 60' 3 8 20 13 114 pi g 42 印 10 ig 114' ig ig ig 114' ig ig 3 11 ШU B 6 42. 2 20 2 114 L 2 14 14 9 ţ2 4 is to the HARTLAND CIR. 7 114 39. 14' 9 3 6 6 2 S in. Ш 1 ZAT Ń 2 14 8 3 3 14 8 42. 529 v 45 45 4 S -Bi 03 Ш · 114' 18 · 1 28 ₹ Z 10 30 ×1 40 27 114' È i8 Z 12 30 31 32 NON 4 114' \$ 40. q14 q 6 Q 114' 8 4 55' EGEND 45' 6 Ш 88 14' 8 9 42. 114' 5 RY HOMES 33 20 9 3 ŝ 22 印 8A 1 L 114' 53 15 Ęi 114' 3 8 13 AI 20 34 12 12 12 5 Ш HOMES Sj. 114' 55 9 6 AG Q pi 19 20 in OMEG 20 33 î9 印 114' 8 9 T 9 9 42. ß OMES 42:54 114' 9 S 4 9 12 A So So 114' io 20 è 9 9 30 = à 39. 49 よ Ę, 42 Q. 19 10 Q 114' 20. 114 6 6 30. 31 ERTS SIGNATURE HOMES 30 2 30 111 RY HOMES STAGE 3 4 2 28 7 23 5 iq 3 6 39 39. to HASES ţ. TRAIL rvest 3

8

8

45' 45 40 40

14 114. 45 .71

40 54'

45' 45

46

14

45

42 43 44

8

41

H BLACK CHAIN LINK FENCE SH WOOD FENCE

Site plan is artist's concept 1 of dimensions are approximate and depend on final survey Landscape areas and plantings are concepts only and may vary from finished landscape See sales representative for more information. E. & O. E.

- RUN-

This plan is property of Doug Tarry Homes. Renderings are artist's concept. Prices, specifications, plans and information are subject to change without notice. See sales representatives for more information. E.O.E.

readyhome 4

GE 42' 42 42

4

148 : 14A 15B : 15A

82

S

18

8

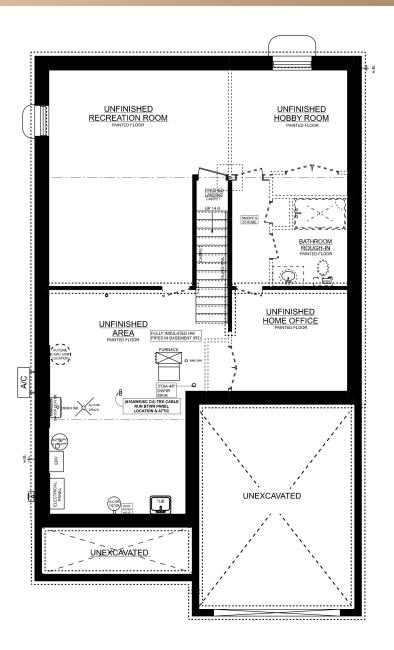
17

16

0

# THE GLENWOOD

#### 168 Renaissance Dr Lot 38, Harvest Run



#### UPGRADES INCLUDE:

- Main floor 2nd bathroom
- Feature wall in Great Room
- Widened Garage Entry
- 72"x 36" Kitchen Island with Quartz
- Upgraded Cabinetry
- Frosted Pantry Door
- Upgraded Ensuite Shower
- Added bathroom
- Electrical Enhancements

#### GLENWOOD 'C' BASEMENT PLAN

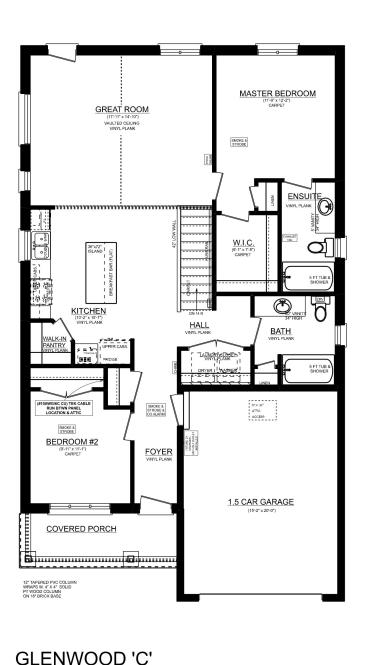
This plan is property of Doug Tarry Homes. Renderings are artist's concept. Prices, specifications, plans and information are subject to change without notice. See sales representatives for more information. E.O.E.





# THE GLENWOOD

#### 168 Renaissance Dr Lot 38, Harvest Run



#### UPGRADES INCLUDE:

- Main floor 2nd bathroom
- Feature wall in Great Room
- Widened Garage Entry
- 72"x 36" Kitchen Island with Quartz
- Upgraded Cabinetry
- Frosted Pantry Door
- Upgraded Ensuite Shower
- Added bathroom
- Electrical Enhancements

This plan is property of Doug Tarry Homes. Renderings are artist's concept. Prices, specifications, plans and information are subject to change without notice. See sales representatives for more information. E.O.E.

MAINFLOOR


1276 SQ. FT. 8' CEILINGS ON MAINFLOOR





## EXTERIOR PACKAGE

#### 168 Renaissance Dr Lot 38, Harvest Run



Colours and patterns may slightly vary from physical materials. The images shown are only intended as a representation of selections chosen. E.&OE.


This plan is property of Doug Tarry Homes. Renderings are artist's concept. Prices, specifications, plans and information are subject to change without notice. See sales representatives for more information. E.O.E.





## INTERIOR PACKAGE

#### 168 Renaissance Dr Lot 38, Harvest Run



#### HARVEST RUN - GLENWOOD C LOT 38 - 168 RENAISSANCE DR - INTERIOR PACKAGE

Colours and patterns may slightly vary from physical materials. The images shown are only intended as a representation of selections chosen. E.&OE.

This plan is property of Doug Tarry Homes. Renderings are artist's concept. Prices, specifications, plans and information are subject to change without notice. See sales representatives for more information. E.O.E.



